

National Doppler Radar

RAIN

č

SNOW

Riley Natural Gas Company 120 Genesis Boulevard Bridgeport, WV 26330

Market Update & Outlook

Weather:

* Most of the region should be dry today

* The only rain should be a few showers in northern Maine and southern West Virginia

* High temperatures will generally be near seasonal averages

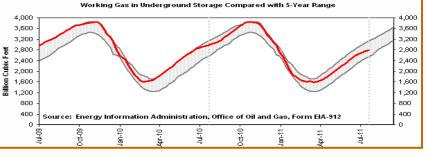
* Highs will be in the 70s and 80s with a few spots possibly getting into the 90

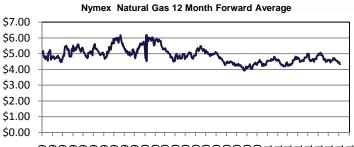
HASTINGS EXTRACTION PLANT, OUT OF SERVICE, **ANNUAL MAINTENANCE**

Dominion Transmission, Inc (DTI) will take the Hastings Extraction Pant out of service for planned maintenance on Tuesday, August 30, 2011 at 5:30am until Wednesday, August 31, 2011

Storage to compare with 5 year range: Working gas in storage was 2,783 Bcf as of Friday, August 5, 2011, according to EIA estimates. This represents a net increase of 25 Bcf from the previous week. Stocks were 197 Bcf less than last year at this time and 80 Bcf below the 5-year average of 2,863 Bcf. In the East Region, stocks were 124 Bcf below the 5-year average following net injections of 38 Bcf.

MIX/ICE






across much of the country and a bullish storage report combined to send the NYMEX September gas futures contract 10.5 cents higher Thursday to settle at \$4.108/MMBtu.

ѡ҄҂ѿѻ҅Ҫҩѹ҄ӵӵӵӌѡ҂ѿѻҪҩѹ҄Ӭӈ҄ӵӌѡѧӯѻҪҩѹ

Natural Gas Nymex Trading 8/11/11							
Month	High	Low	Last	Change			
Sep '11	\$3.990	\$3.990	\$4.108	\$0.105			
Oct '11	\$4.010	\$4.010	\$4.127	\$0.103			
Nov '11	\$4.165	\$4.165	\$4.279	\$0.098			
Dec '11	\$4.505	\$4.385	\$4.497	\$0.095			
Jan '12	\$4.595	\$4.480	\$4.586	\$0.089			
Feb '12	\$4.595	\$4.470	\$4.584	\$0.087			
Mar '12	\$4.445	\$4.445	\$4.545	\$0.078			
Apr '12	\$4.500	\$4.400	\$4.493	\$0.075			
August Indices							
August Nymex - \$4.370							
Columbia Gas Transmission- \$4.450							
Dominion Transmission- \$4.490							
Indices are the first of the month Index as published by							
Inside F.E.R.C.'s Gas Market Report.							



Check out our new website at www.rileynaturalgas.com

Crude Oil Nymex Trading 8/11/11							
Month	High	Low	Last	Change			
Sep '11	\$85.72	\$85.72	\$85.72	\$2.83			
Oct '11	\$86.04	\$86.04	\$86.04	\$2.79			
Nov '11	\$86.43	\$86.43	\$86.43	\$2.72			
Dec '11	\$86.82	\$86.82	\$86.82	\$2.68			
Jan '12	\$87.22	\$87.22	\$87.22	\$2.64			
Feb '12	\$87.57	\$87.57	\$87.57	\$2.58			
Mar '12	\$87.93	\$87.93	\$87.93	\$2.53			
Apr '12	\$88.30	\$88.30	\$88.30	\$2.48			
Natural Gas Nymex Strip Prices							
Strip	High	Low	Last	Change			
6 mo	\$4.310	\$4.250	\$4.364	\$0.096			
12 mo	\$4.400	\$4.361	\$4.457	\$0.086			
Summer 11	\$4.000	\$4.000	\$4.118	\$0.104			
Winter 11 - 12	\$4.461	\$4.389	\$4.498	\$0.089			

All Crude Oil prices in \$ per Barrel Disclaimer: This information is provided for the convenience of our customers and potential customers. Riley Natural Gas Company assumes no responsibility or liability for the accuracy or completeness of pricing or information in this document.