


Riley Natural Gas Company Energy Commodities Update For Close of Business July 11, 2013



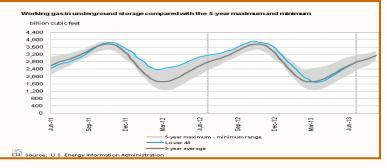
Market Update & Outlook

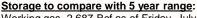
Weather:

Light RAIN Heavy Light MIX/ICE Heavy Light SNOW Heavy

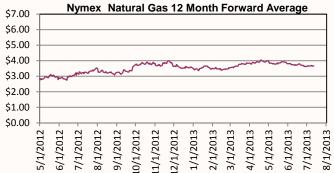
- Rain and a few storms will continue into Saturday from the New City

- area and PA down to VA and WV into Saturday.
- The heaviest rain with localized flash flooding should continue to be focused in the Mid-Atlantic.
- Mainly dry conditions for upstate NY into New England.
- High temperatures Saturday will generally be in the upper 70s and 80s.
- Hotter weather is expected to move into the region early next week and stick around for several days with highs getting into the 90s with a few 100s in the mid-Atlantic region.





Working gas 2,687 Bcf as of Friday, July 5, 2013, according to EIA estimates. This represents a net increase of 82 Bcf from the previous week. Stocks were 443 Bcf less than last year at this time and 22 Bcf below the 5-year average of 2,709 Bcf. In the East Region, stocks were 89 Bcf below the 5-year average following net injections of 53 Bcf



Natural Gas Nymex Trading 7/11/13								
Month	High	Low	Last	Change				
Aug '13	\$3.702	\$3.574	\$3.613	(\$0.070)				
Sep '13	\$3.702	\$3.575	\$3.614	(\$0.070)				
Oct '13	\$3.716	\$3.592	\$3.629	(\$0.071)				
Nov '13	\$3.788	\$3.667	\$3.705	(\$0.069)				
Dec '13	\$3.949	\$3.833	\$3.872	(\$0.065)				
Jan '14	\$4.022	\$3.913	\$3.948	(\$0.060)				
Feb '14	\$4.012	\$3.920	\$3.950	(\$0.061)				
Mar '14	\$3.976	\$3.888	\$3.917	(\$0.059)				
July Indices								
Jule Nymex - \$3.707								
Columbia Gas Transmission- \$3.670								
Dominion Transmission- \$3.430								
Indices are the first of the month Index as published by								
Inside F.E.R.C.'s Gas Market Report.								



<u>Market Watch</u>: At the Nymex, the price of the August 2013 contract posted a slight decline. Prices fell from \$3.690 per MMBtu last Wednesday to \$3.680 yesterday. The August contract has gained 9.8 cents thus far in its tenure as the prompt-month contract; on June 27, its first day trading as prompt month, the contract settled at \$3.582

per MMBtu. The 12-month strip posted almost zero net change during the report week, decreasing from \$3.877 per MMBtu on July 3 to \$3.874 yesterday.

Check out our new website at www.rileynaturalgas.com

1							
Crude Oil Nymex Trading 7/11/13							
Month	High	Low	Last	Change			
Aug '13	\$107.45	\$104.31	\$104.91	(\$1.82)			
Sep '13	\$106.53	\$103.73	\$104.38	(\$1.44)			
Oct '13	\$104.80	\$102.48	\$103.01	(\$1.14)			
Nov '13	\$103.06	\$101.20	\$101.59	(\$0.72)			
Dec '13	\$101.31	\$99.83	\$100.33	(\$0.56)			
Jan '14	\$99.42	\$98.36	\$98.92	(\$0.16)			
Feb '14	\$97.92	\$97.05	\$97.64	(\$0.02)			
Mar '14	\$96.78	\$96.03	\$96.70	\$0.10			
Natural Gas Nymex Strip Prices							
Strip	High	Low	Last	Change			
6 mo	\$3.813	\$3.692	\$3.730	(\$0.068)			
12 mo	\$3.881	\$3.784	\$3.815	(\$0.060)			
Summer 13	\$3.707	\$3.580	\$3.619	(\$0.070)			
Winter 13-14	\$3.949	\$3.844	\$3.878	(\$0.063)			

Disclaimer: This information is provided for the convenience of our customers and potential customers. All Crude Oil prices in \$ per Barrel Riley Natural Gas Company assumes no responsibility or liability for the accuracy or completeness of pricing or information in this document.