

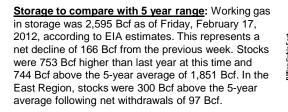
## Riley Natural Gas Company Energy Commodities Update For Close of Business February 24, 2012

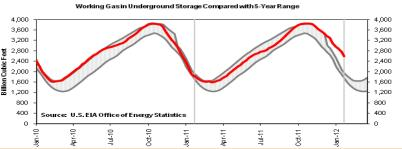
## Market Update & Outlook

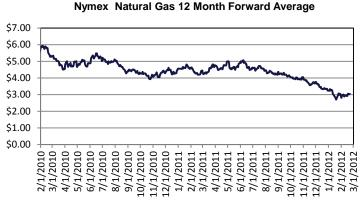


Weather: A storm system over the Great Lakes will bring a cold and blustery taste of winter to the Northeast this weekend. 4 to 6 inches of snow will accumulate through tonight from upstate New York to Maine. Another 4-7 inches of lake effect snow will accumulate through Saturday in the favored snowbelts of Pennsylvania and New York. Strong winds will blow across the region through Saturday. Widespread 30-40 mph winds could damage a few tree limbs and power lines as well as relocate some patio furniture across the Mid Atlantic and New England. Damaging gusts 40-50 mph will be possible from D.C to Philly up through New York City and Boston. Colder highs on Saturday will only reach the 20s and 30s north New England to the 40s and 50s for the Mid Atlantic.

Riley Natural Gas Company







Natural Gas Nymex Trading 2/24/12 Month High Change Low Last Mar '12 \$2.621 \$2.621 \$2.621 (\$0.022) Apr '12 \$2.761 \$2.761 \$2.761 (\$0.014) May '12 \$2.866 \$2.866 \$2.866 (\$0.016) Jun '12 \$2.959 \$2.959 \$2.959 (\$0.016) Jul '12 \$3.031 \$3.010 (\$0.014) \$3.031 Aug '12 \$3.070 \$3.050 \$3.070 (\$0.013) Sep '12 \$3.081 \$3.060 \$3.081 (\$0.014) Oct '12 \$3.131 \$3.105 \$3.131 (\$0.015) February Indices February Nymex - \$2.678 Columbia Gas Transmission- \$2.660 Dominion Transmission- \$2.640 Indices are the first of the month Index as published by

Inside F.E.R.C.'s Gas Market Report.



<u>Market Watch:</u> At the New York Mercantile Exchange, the near-month (March 2012) contract rose from \$2.425 per MMBtu last Wednesday to \$2.643 yesterday, possibly reflecting expectations for a large natural gas inventory withdrawal report. The 12-month strip (the he 12 contracts from March 2012 to February 2013) rose

average of the 12 contracts from March 2012 to February 2013) rose from \$3.044 last Wednesday to \$3.175 yesterday.

## Check out our new website at www.rileynaturalgas.com

Crude Oil Nymex Trading 2/24/12				
Month	High	Low	Last	Change
Apr '12	\$107.83	\$107.83	\$107.83	\$1.55
May '12	\$108.25	\$108.25	\$108.25	\$1.47
Jun '12	\$108.68	\$108.68	\$108.68	\$1.41
Jul '12	\$108.97	\$108.97	\$108.97	\$1.39
Aug '12	\$109.02	\$109.02	\$109.02	\$1.40
Sep '12	\$108.99	\$108.99	\$108.99	\$1.44
Oct '12	\$108.95	\$108.95	\$108.95	\$1.45
Nov '12	\$108.90	\$108.90	\$108.90	\$1.42
Natural Gas Nymex Strip Prices				
Strip	High	Low	Last	Change
6 mo	\$2.885	\$2.878	\$2.885	(\$0.016)
12 mo	\$3.161	\$3.146	\$3.161	(\$0.013)
Summer 12	\$2.986	\$2.973	\$2.986	(\$0.015)
Winter 11 - 12	2 \$2.621	\$2.621	\$2.621	(\$0.022)

Disclaimer: This information is provided for the convenience of our customers and potential customers. All Crude Oil prices in \$ per Barrel Riley Natural Gas Company assumes no responsibility or liability for the accuracy or completeness of pricing or information in this document.