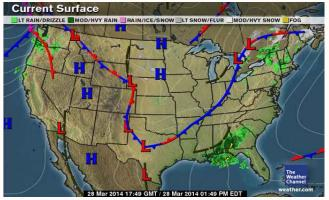
**Riley Natural Gas Company** 120 Genesis Boulevard Bridgeport, WV 26330

## **Riley Natural Gas Company** Energy Commodities Update For Close of Business March 27, 2014

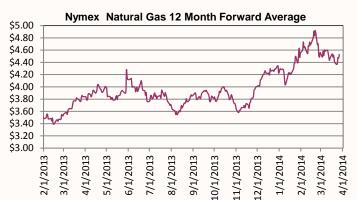
## Market Update & Outlook



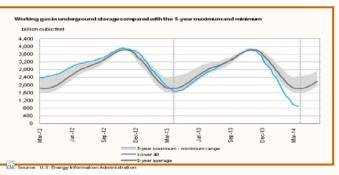
## Weather:

- A miserable spring day across the region Saturday with rain and even some snow.
- Periods of light snow possible in parts of western and northern New York.
- Rain from the southern tier of New York eastward to southern New England and southward through the Mid-Atlantic region.
- Highs in the 40s from western New York to much of southern New England and 50s from southern New England down through the mid-Atlantic region.

Storage to compare with 5 year range: Working gas in storage was 896 Bcf as of Friday, March 21, 2014, according to EIA estimates. This represents a net decline of 57 Bcf from the previous week. Stocks were 899 Bcf less than last year at this time and 926 Bcf below the 5-year average of 1,822 Bcf. In the East Region, stocks were 419 Bcf below the 5-year average following net withdrawals of 39 Bcf.



Natural Gas Nymex Trading 03/27/14								
Month	High	Low	Last	Change				
Apr'14	\$4.615	\$4.372	\$4.584	\$0.182				
May'14	\$4.570	\$4.367	\$4.538	\$0.118				
Jun'14	\$4.595	\$4.398	\$4.565	\$0.119				
Jul'14	\$4.631	\$4.437	\$4.600	\$0.119				
Aug'14	\$4.626	\$4.433	\$4.595	\$0.118				
Sep'14	\$4.589	\$4.410	\$4.568	\$0.115				
Oct'14	\$4.608	\$4.430	\$4.579	\$0.122				
Nov'14	\$4.649	\$4.478	\$4.623	\$0.128				
April Indices								
<u>April Nymex</u> - \$4.584								
Columbia Gas Transmission- \$TBD								
Dominion Transmission- \$TBD								
Indices are the first of the month Index as published by								
Inside F.E.R.C.'s Gas Market Report.								





Market Watch: Nymex prices decrease slightly. The Nymex near-month (April 2014) contract settled at \$4.484/MMBtu last Wednesday, and settled yesterday at \$4.402/MMBtu, a decrease of 8.2 cents/MMBtu. The April contract decreased by 11.5 cents/MMBtu last Thursday,

before increasing slightly through trading yesterday. The 12-month strip (the 12 contracts between April 2014 and March 2015) fell by 5.7 cents/MMBtu, from \$4.559/MMBtu last Wednesday to \$4.502/MMBtu yesterday.

## Check out our new website at www.rileynaturalgas.com

Crude Oil Nymex Trading 03/27/14							
Month	High	Low	Last	Change			
May '14	\$101.70	\$100.03	\$101.28	\$1.10			
Jun '14	\$100.89	\$99.28	\$100.53	\$1.02			
Jul '14	\$99.91	\$98.35	\$99.61	\$0.92			
Aug '14	\$98.91	\$97.42	\$98.65	\$0.90			
Sep '14	\$97.90	\$96.54	\$97.68	\$0.83			
Oct '14	\$96.81	\$95.78	\$96.71	\$0.87			
Nov '14	\$95.87	\$95.37	\$95.79	\$0.82			
Dec '14	\$95.08	\$93.89	\$94.91	\$0.65			
Natural Gas Nymex Strip Prices							
Strip	High	Low	Last	Change			
6 mo	\$4.604	\$4.403	\$4.575	\$0.129			
12 mo	\$4.661	\$4.483	\$4.635	\$0.121			
Summer 14	\$4.605	\$4.407	\$4.576	\$0.128			
Winter 14-15	\$4.739	\$4.589	\$4.717	\$0.111			

All Crude Oil prices in \$ per Barrel Disclaimer: This information is provided for the convenience of our customers and potential customers. Riley Natural Gas Company assumes no responsibility or liability for the accuracy or completeness of pricing or information in this document.